# Varied Fluency Step 1: O'clock and Half Past

### **National Curriculum Objectives:**

Mathematics Year 2: (2M4a) <u>Tell and write the time to five minutes, including quarter past/to the hour and draw the hands on a clock face to show these times</u>

Mathematics Year 2: (2M4b) <u>Compare and sequence intervals of time</u>

#### Differentiation:

Developing Questions to support telling the time to o'clock and half past. Including drawing on minute hands, recognising clocks on the hour or at half past the hour. Expected Questions to support telling the time to o'clock and half past. Including drawing on minute and hour hands, recognising clocks on the hour or at half past the hour. Greater Depth Questions to support telling the time to o'clock and half past. Including drawing on minute and hour hands, recognising clocks on the hour or at half past the hour and telling the time when not all numerical hours are shown.

More Year 2 Time resources.

Did you like this resource? Don't forget to review it on our website.



### O'clock and Half Past

#### O'clock and Half Past

1a. Write the time shown on this clock. 1b. Write the time shown on this clock. It is \_\_\_\_\_ past \_\_\_\_. It is \_\_\_\_\_ past \_\_\_\_. 2a. Draw the missing hand on the clock 2b. Draw the missing hand on the clock so so that it shows the correct time written that it shows the correct time written beneath it. beneath it. Half past 3 2 o'clock 3a. Draw a line to match the clock to the 3b. Match the clock to the correct written correct written time. time. Half past 6 Half past 6 6 o'clock 6 o'clock Half past 5 Half past 5 4a. Match the events to the time they are 4b. Match the events to the time they are most likely to happen. most likely to happen. Walk to school School starts Going home Lunch

### O'clock and Half Past

#### O'clock and Half Past






5b. Write the time shown on this clock.



6a. Draw the missing hands on the clock so that it shows the correct time written beneath it.

6b. Draw the missing hands on the clock so that it shows the correct time written beneath it.

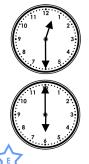


6 o'clock



7a. Draw a line to match the clocks to the correct written time.

Half past 1



Half past 6

6 o'clock

Half past 12

7b. Draw a line to match the clocks to the correct written time.

8b. Match the times to the things you might



Half past 9

9 o'clock

9 past 6

8a. Match the times to the things you might do at that time.



Eat lunch

Eat breakfast

Start school



do at that time.



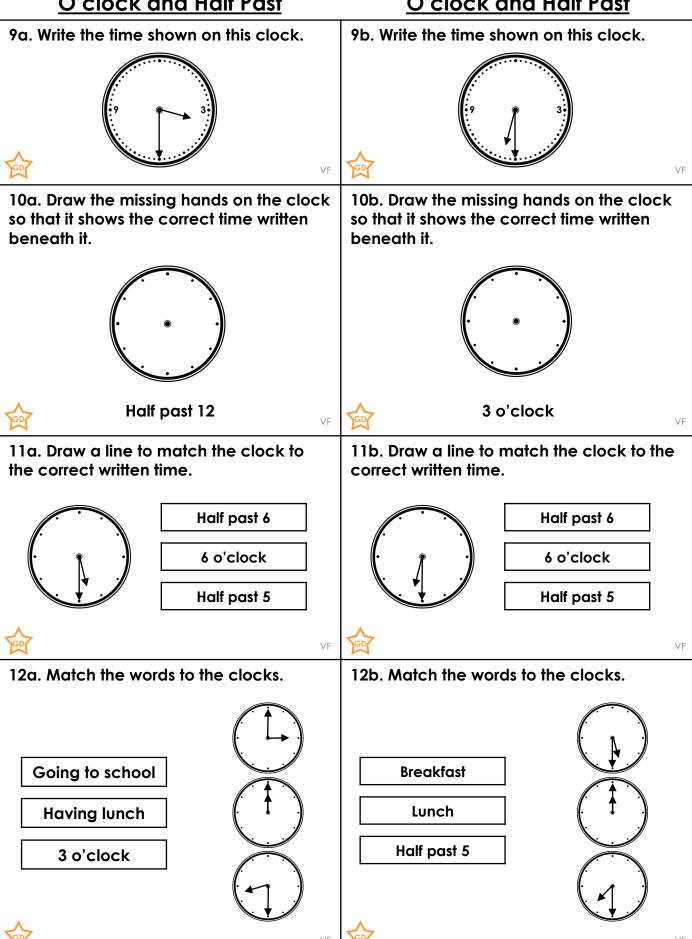
**Have dinner** 

Eat lunch

Go to school

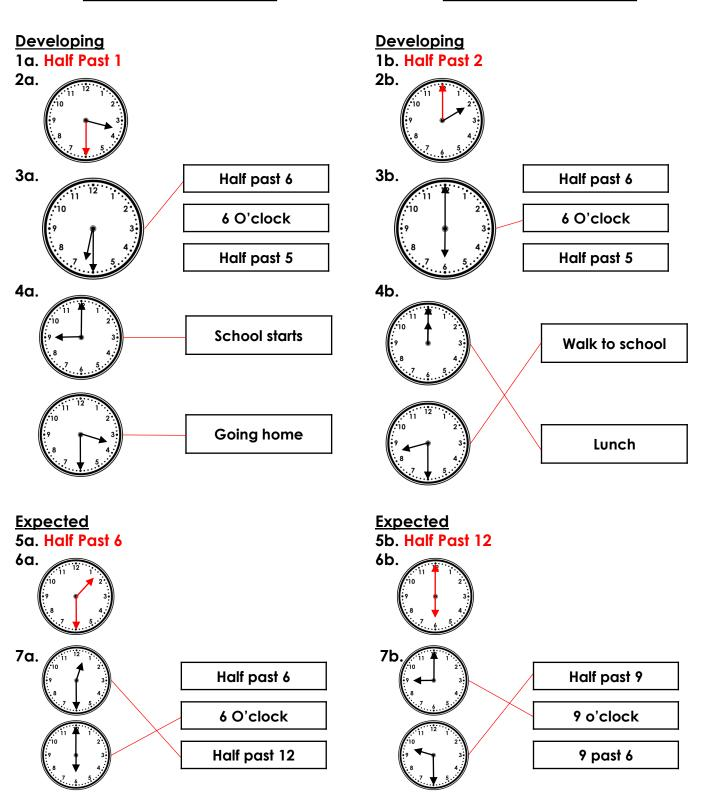
### O'clock and Half Past

#### O'clock and Half Past



#### <u>Varied Fluency</u> O'clock and Half Past

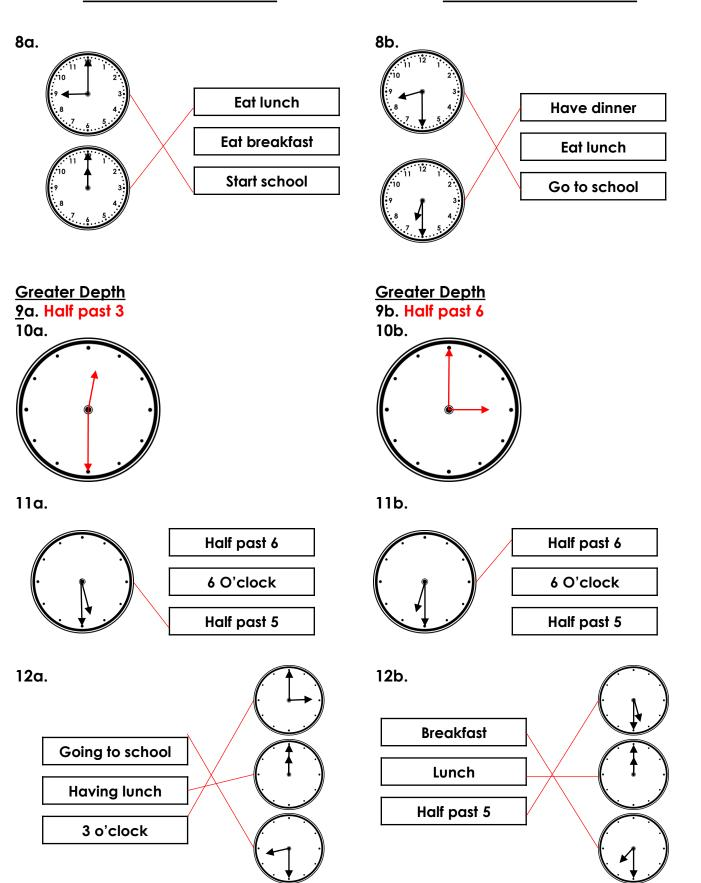
## Varied Fluency O'clock and Half Past



## classroomsecrets.co.uk

## Varied Fluency O'clock and Half Past

## Varied Fluency O'clock and Half Past



## classroomsecrets.co.uk